

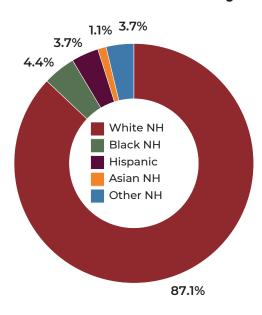
48% 18% | 28% | 5% medicaid uninsured age 65+ rural **Below Poverty On Disability Annual Unemployment** 16.1% 4.8% 20.7% 14.9% 4.3% 17.7% **Green River** Green Rivei **Green Rive Kentucky** (entucky (entucky **PEOPLE LACKING ACCESS FEDERALLY-QUALIFIED HEALTH CENTER SITES 6%** to healthy foods 34% to parks and gyms 2% to high-speed broadband **HEALTHCARE SYSTEM 5** Hospitals (2 Critical Access Hospitals)

Social Determinants of Health

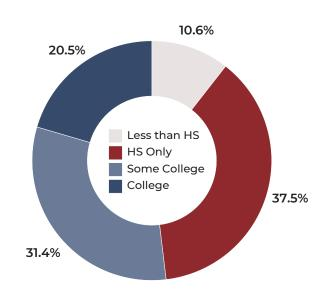
12 Federally-Qualified Health Centers

7 Rural Health Clinics

Race and Ethnicity



Education Completed



GREEN RIVER Area Development District (ADD)

2025 EDITION

Population 215,803 Annual New Cancer Cases 1,348

7

COUNTIES

Daviess

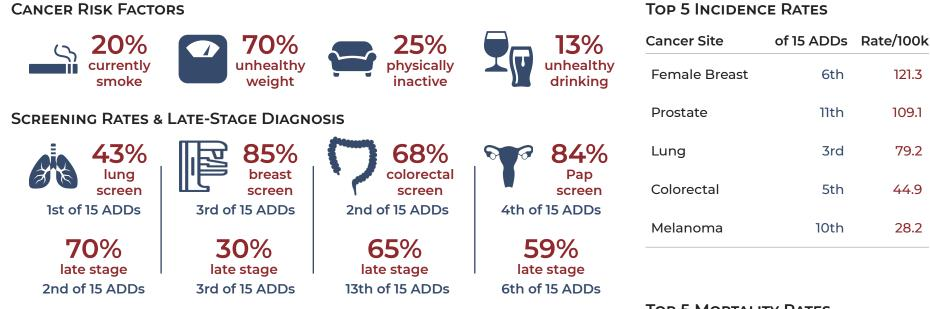
McLean Ohio

Union Webster

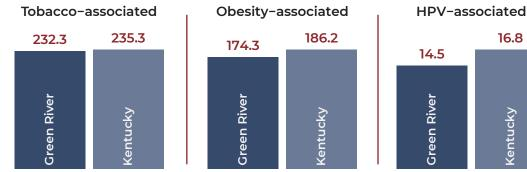
Hancock

Henderson

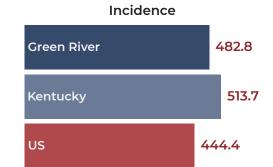
Cancer-related Outcomes

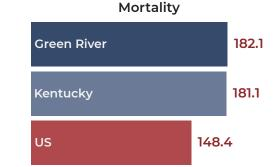


RISK-FACTOR ASSOCIATED CANCER INCIDENCE



ALL CANCER SITES INCIDENCE AND MORTALITY





TOP 5 MORTALITY RATES

Cancer Site	of 15 ADDs	Rate/100k
Lung	4th	50.6
Female Breast	4th	20.0
Prostate	9th	18.9
Colorectal	5th	15.5
Pancreas	14th	13.2

Rates are age adjusted per 100k residents

For ranking "of 15 ADDs": 1st indicates best, 15th indicates worst

visit CancerInFocus.ukv.edu for more detailed data