SUMBERLAND VALLE REA DEVELOPMENT DISTRICT (ADD)

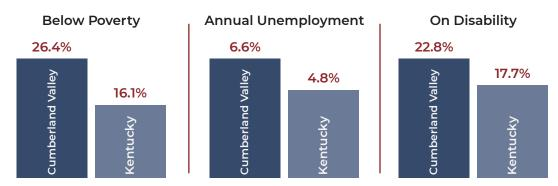
Population 228,835

2025 EDITION

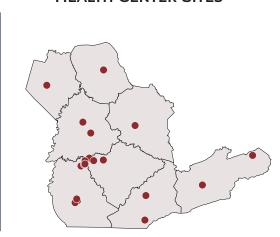
Annual New Cancer Cases 1,564

Social Determinants of Health

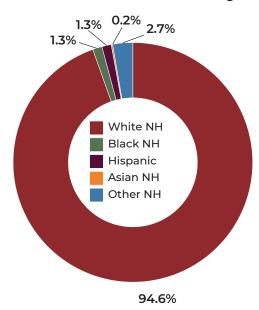




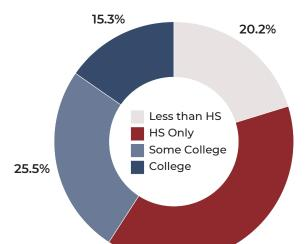
FEDERALLY-QUALIFIED **HEALTH CENTER SITES**



Race and Ethnicity



Education Completed

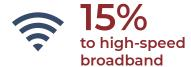


38.9%

PEOPLE LACKING ACCESS

to healthy foods





HEALTHCARE SYSTEM



- 9 Hospitals (1 Critical Access Hospitals)
- **23** Federally-Qualified Health Centers
- **69** Rural Health Clinics

Cancer-related Outcomes

CANCER RISK FACTORS





78% unhealthy weight



physically inactive



8% unhealthy drinkina

SCREENING RATES & LATE-STAGE DIAGNOSIS



lung screen

5th of 15 ADDs

75% late stage 12th of 15 ADDs



69% breast screen

12th of 15 ADDs

39% late stage 15th of 15 ADDs



61% colorectal screen

12th of 15 ADDs

64% late stage 11th of 15 ADDs



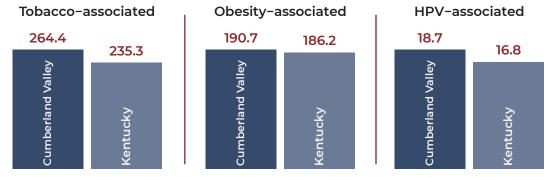
66% late stage

12th of 15 ADDs

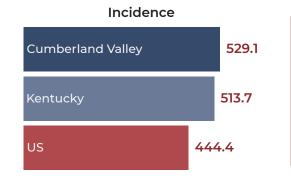
TOP 5 INCIDENCE RATES

Cancer Site	of 15 ADDs	Rate/100k
Female Breast	3rd	114.7
Lung	14th	111.0
Prostate	2nd	87.9
Colorectal	9th	50.0
Uterine	14th	33.4

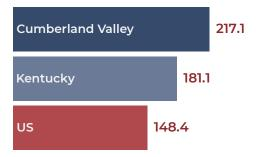
RISK-FACTOR ASSOCIATED CANCER INCIDENCE



ALL CANCER SITES INCIDENCE AND MORTALITY



Mortality



TOP 5 MORTALITY RATES

Cancer Site	of 15 ADDs	Rate/100k
Lung	15th	74.6
Prostate	13th	20.2
Colorectal	12th	19.4
Female Breast	2nd	19.3
Pancreas	5th	10.7

Rates are age adjusted per 100k residents

For ranking "of 15 ADDs": 1st indicates best, 15th indicates worst

visit CancerInFocus.ukv.edu for more detailed data

8 COUNTIES Bell

Clay Harlan Jackson Knox I aurel Rockcastle Whitley